EV-1-32 / EV-1-20

3 phase connection unit with 4 pole type C MCB

Are you installing electric vehicle charge points onto 3 phase PME infrastructures?

The *EV-1-32 and EV-1-20 f*rom matt:e are simple single dedicated connection units with built in *O-PEN* technology, which allows for the connection of either a 32 amp or 20 amp three phase EV charge point to the existing PME earthing facility.

The unit incorporates a 5 pole isolator with built-in shunt trip which disconnects all poles including CPC in the event of a fault, manually resettable in line with BS: 7671.

The matt:e **O-PEN** technology does not require earth rods or measuring electrodes to function correctly



Product Features

- Built in matt:e O-PEN technology
- Standard mild steel IP22 enclosure
- NO EARTH ELECTRODES REQUIRED
- Phase loss protection
- Built in 5 pole mains isolator with manually resettable shunt trip
- Standard 2 Year parts warranty
- Simple wire in wire out connection
- With 1 x 32amp or 1 x 20amp four pole Type C MCB
- Designed and Built in the UK



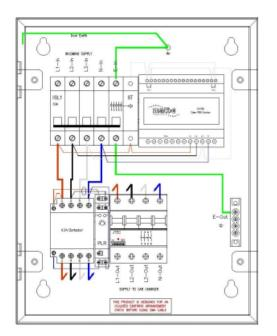



t: 01543 227290 e: info@matt-e.co.uk w: www.matt-e.co.uk matt:e Ltd, Unit 5 Common Barn Farm Tamworth Road Lichfield WS14 9PX

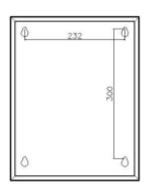


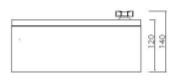
EV-1-32 / EV-1-20

Dimensions and Specifications









| Description | Dedicated EV connection centre |
|--------------------------|---|
| Input Volts | Nominal input voltage Three Phase 400V 50Hz |
| Max Load | 32 amps / 20amps Three Phase |
| Cable Entry Facility | Top and bottom |
| Terminal Capacity | 16.0mm2 |
| Dimensions (H x W x D) | 380mm x 316mm x 120mm |
| Weight | Approximately 5kG |
| Enclosure | Mild Steel Powder Coated |
| Ingress Protection | IP21 |
| Warranty | The matt:e <i>EV-1-32 and EV-1-20</i> is guaranteed for a period of 2 years from the date of purchase. This warranty is limited to the replacement of faulty components only. |

...Simplifying EV connection



t: 01543 227290 e: info@matt-e.co.uk w: www.matt-e.co.uk matt:e Ltd, Unit 5 Common Barn Farm Tamworth Road Lichfield WS14 9PX

